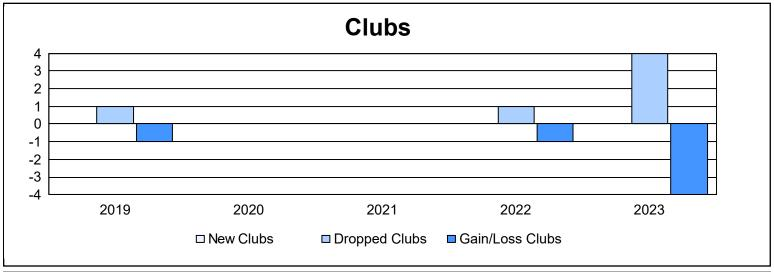
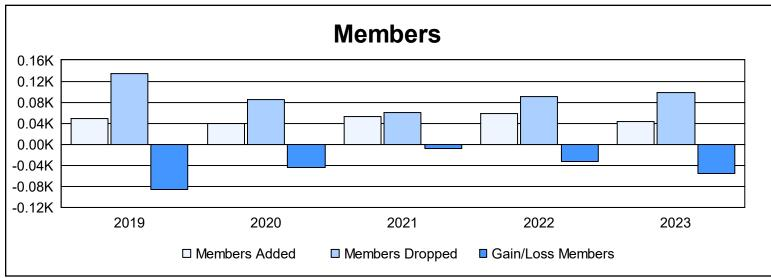
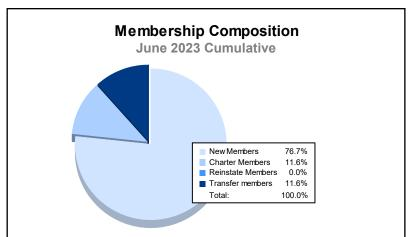
District 14 E

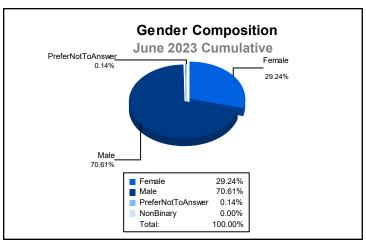
As of June 2023 Cumulative

Year	New Clubs	Dropped Clubs	Gain/ Loss Clubs	New Members	Charter Members	Reinstate Members	Transfer Members	Total Member Added	Total Members Dropped	Gain/ Loss Members
2018-2019	0	1	-1	44	0	3	2	49	135	-86
2019-2020	0	0	0	39	0	1	0	40	85	-45
2020-2021	0	0	0	51	0	1	1	53	61	-8
2021-2022	0	1	-1	52	0	2	5	59	91	-32
2022-2023	0	4	-4	33	5	0	5	43	99	-56
Average	0	1	-1	44	1	1	3	49	94	-45









MBR0065 Page 2 of 2 5/10/2024 0:27:21PM